

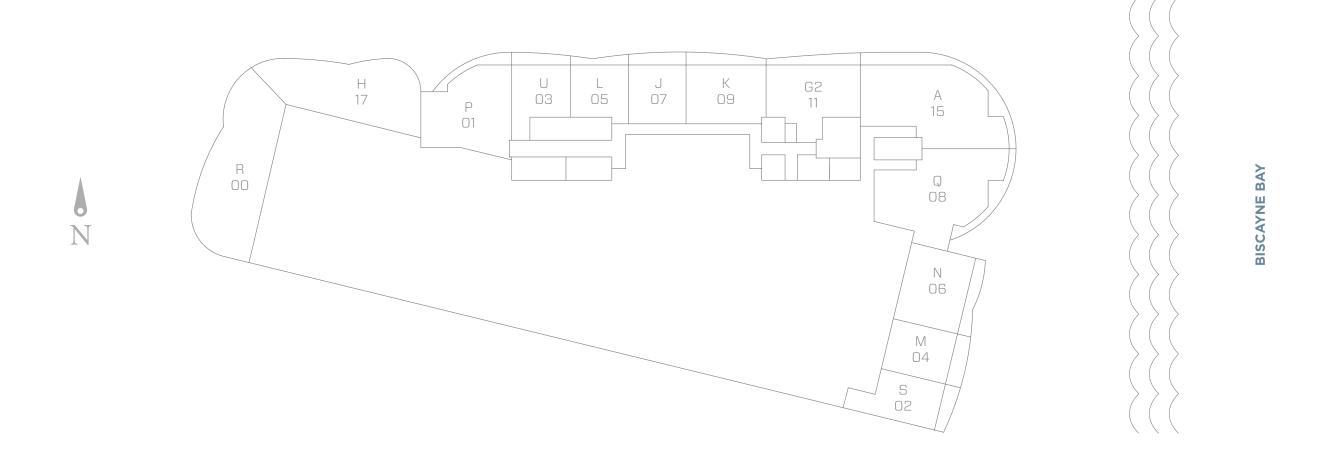
**FLOORPLANS** 





# KEY PLAN

### PODIUM



NORTH BAYSHORE DRIVE

P - 01

2B & 2.5



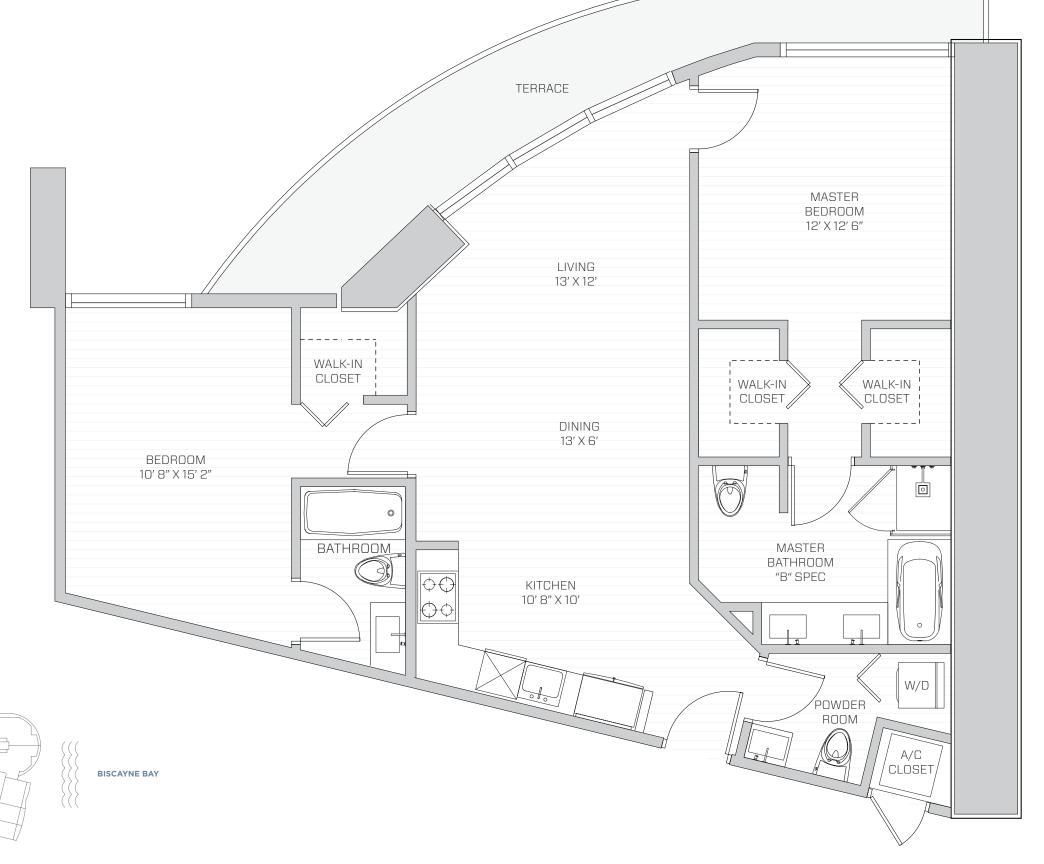
**AC** 1,152 SQ. FT. 107 SQ. MT.

BALCONY

160 SQ. FT. 15 SQ. MT.

TOTAL AREA 1,312 SQ. FT.

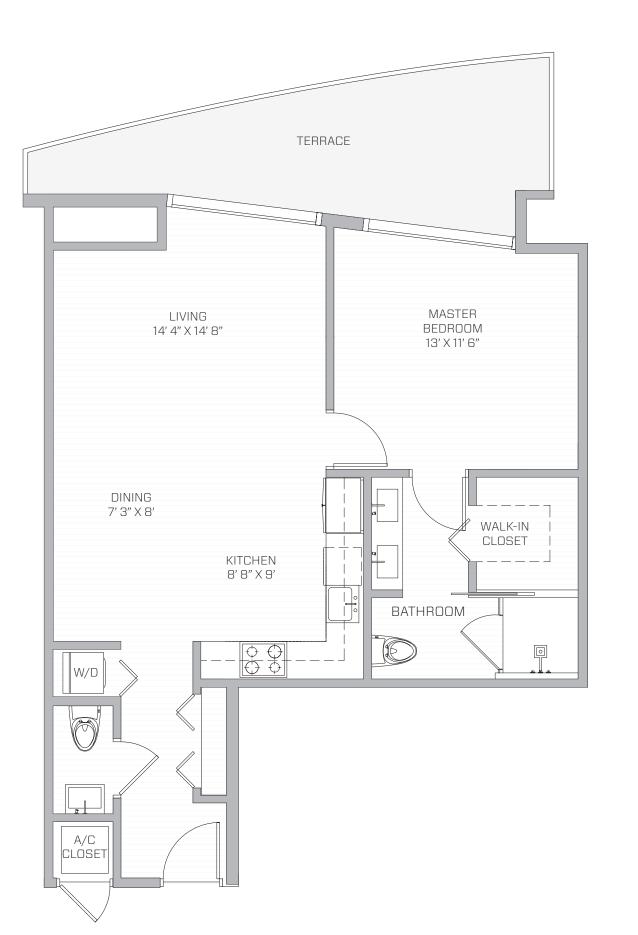
122 SQ. MT.





U - 03

1B & 2.5





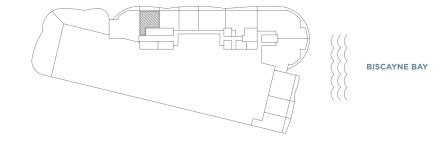
**AC** 910 SQ. FT. 85 SQ. MT.

BALCONY

150 SQ. FT. 14 SQ. MT.

TOTAL AREA

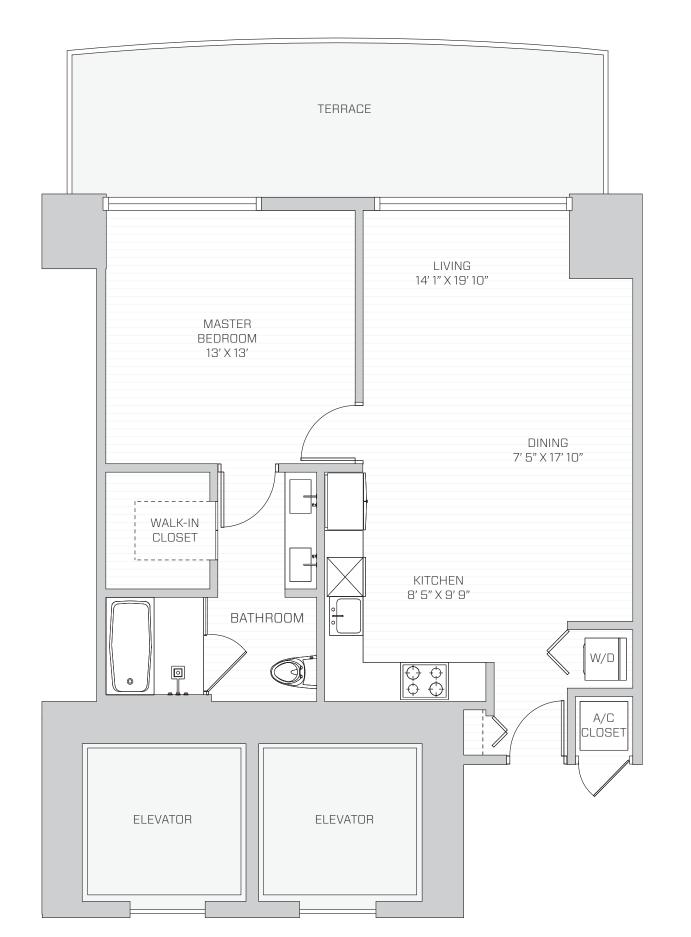
1,060 SQ. FT. 99 SQ. MT.





UNIT L - 05

1B & 1





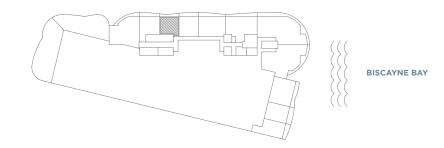
**AC** 777 SQ. FT. 72 SQ. MT.

#### BALCONY

223 SQ. FT. 21 SQ. MT.

#### TOTAL AREA

1,000 SQ. FT. 93 SQ. MT.





<u>UNIT</u> **J - 07** 

1B & 1.5



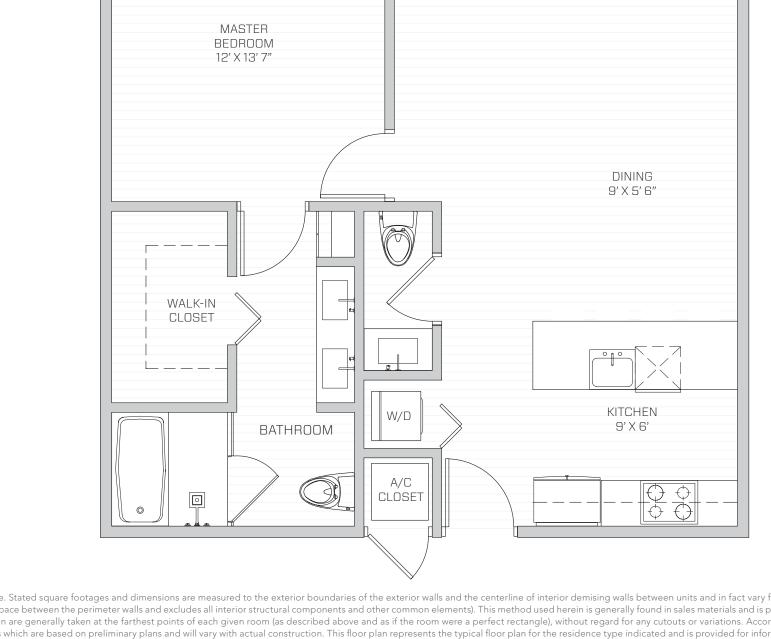
AC 814 SQ. FT. 76 SQ. MT.

#### BALCONY

152 SQ. FT. 14 SQ. MT.

#### TOTAL AREA

966 SQ. FT. 90 SQ. MT.



LIVING 15' 1" X 13' 5"



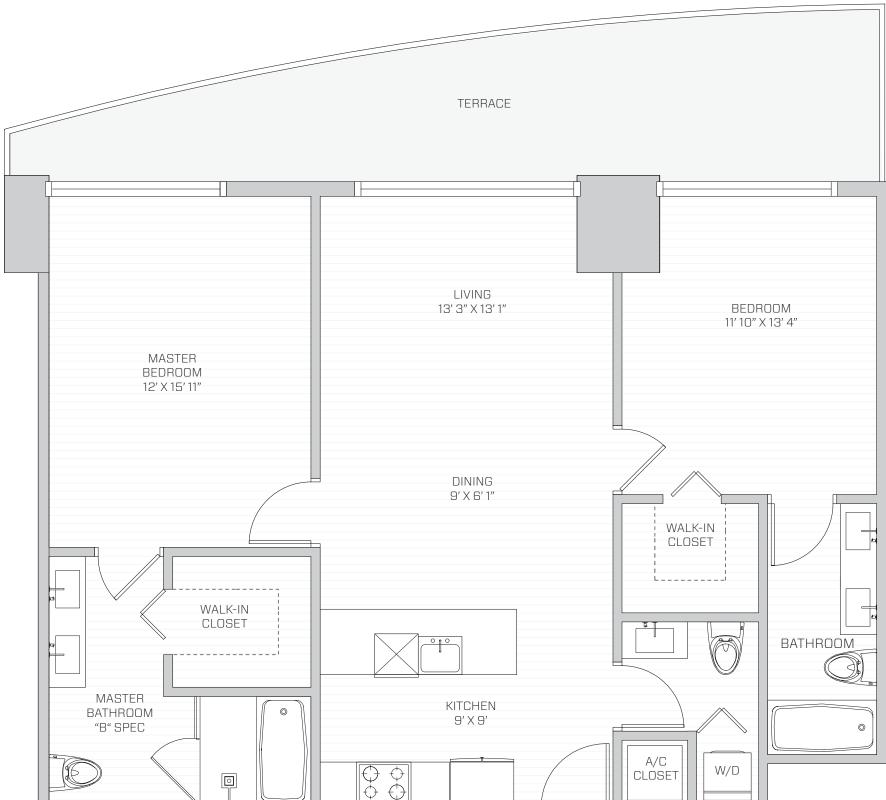
All dimensions are approximate and all floor plans and development plans are subject to change. Stated square footages and dimensions are measured to the exterior walls and the centerline of interior demising walls between units and in fact vary from the dimensions that would be determined by using the description and definition of the "Unit" set forth in the Declaration (which generally only includes the interior airspace between the perimeter walls and excludes all interior structural components and other common elements). This method used herein is generally found in sales materials and is provided to allow a prospective buyer to compare the Units with units in other condominium projects that utilize the same method. Measurements of rooms set forth on this floor plan are generally taken at the farthest points of each given room (as described above and as if the room were a perfect rectangle), without regard for any cutouts or variations. Accordingly, the area of the actual room will typically be smaller than the product obtained by multiplying the stated length and width. All square footages and dimensions are estimates which are based on preliminary plans and will vary with actual construction. This floor plan for the residence type indicated and is provided for informational purposes only. The actual floor plan of the residence may differ. All floor plans, specifications and other development plans are proposed and conceptual only, and are subject to change and will not necessarily accurately reflect the final plans and specifications for the development.

**BISCAYNE BAY** 

TERRACE

K - 09

2B & 2.5





**AC** 1,108 SQ. FT.

103 SQ. MT.

BALCONY

246 SQ. FT. 23 SQ. MT.

TOTAL AREA

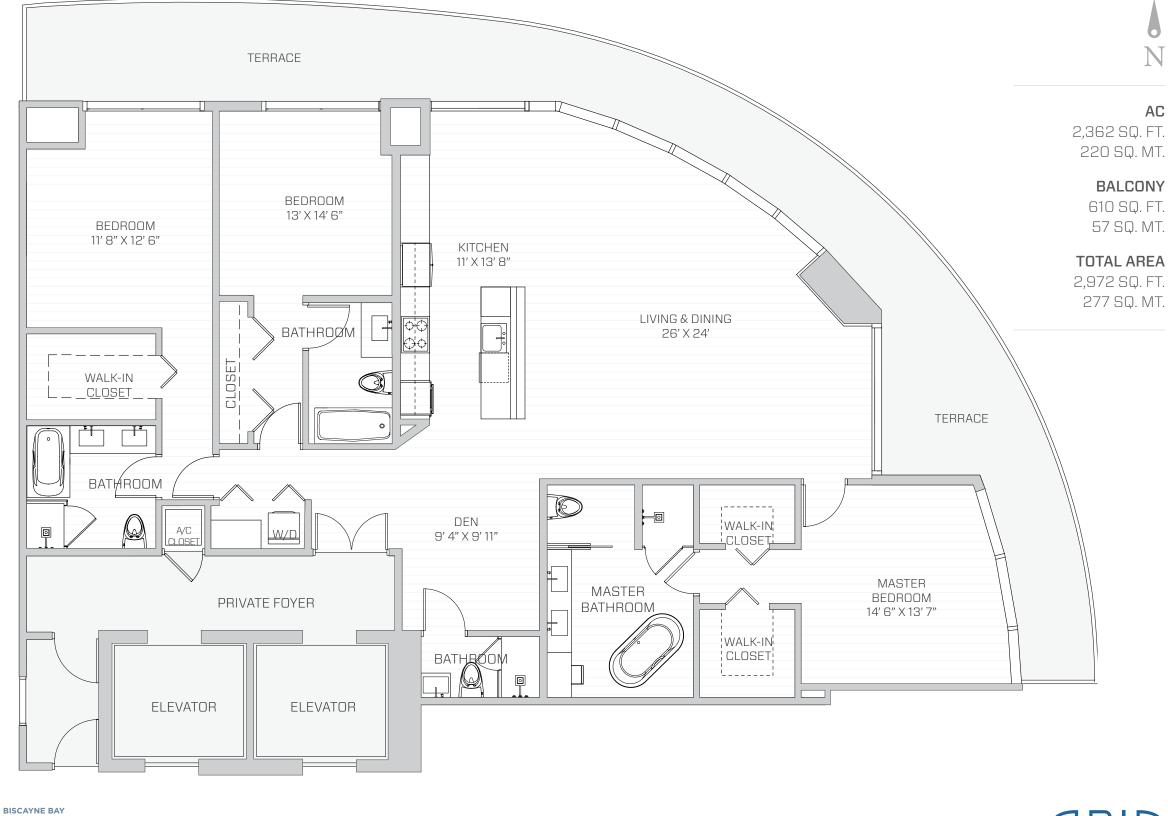
1,354 SQ. FT. 126 SQ. MT.

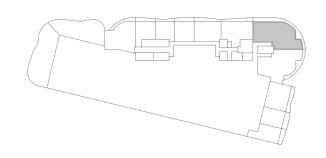




A - 15

3B & 4





ON THE BAY

UNIT Q - 08 AC 2B & 3.5+DEN 2,108 SQ. FT. WALK-IN UTILITY 196 SQ. MT. ROOM ROOM 4 CLOSET: **BALCONY** MASTER MASTER BEDROOM 403/443 SQ. FT. BATHROOM 10' 9" X 14' 4" 38/41 SQ. MT. LIBRARY WALK-IN **TOTAL AREA** CLOSET 2,511/2,551 SQ. FT. 234/237 SQ. MT. DEN 13' X 10' 5" TERRACE KITCHEN 8' X 11' LIVING & DINING CLÓSET 24' 4" X 14' 7" BATHROOM CLOSET BATHROOM CLOSET BEDROOM 14' 11" X 11' 1" TERRACE

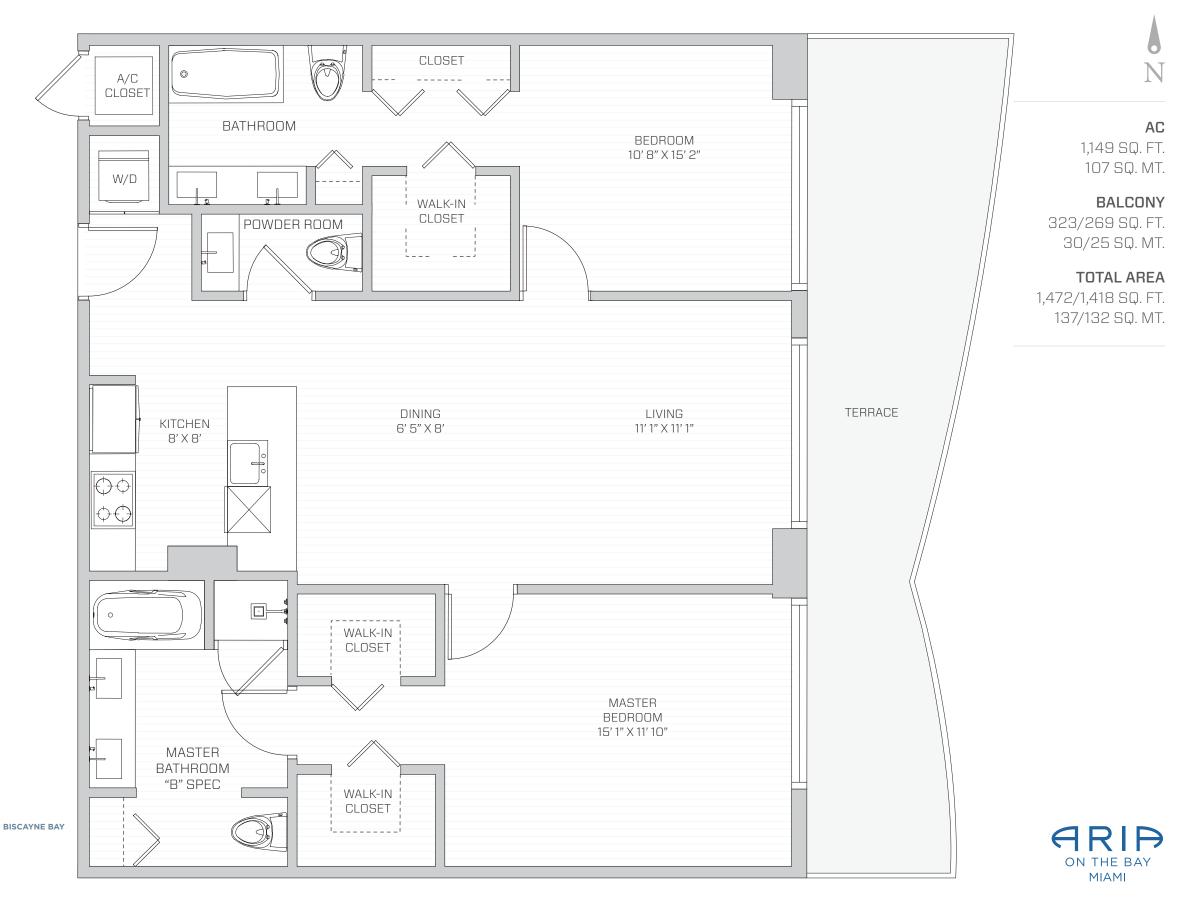
All dimensions are approximate and all floor plans and development plans are subject to change. Stated square footages and dimensions are measured to the exterior walls and the centerline of interior demising walls between units and in fact vary from the dimensions that would be determined by using the description and definition of the "Unit" set forth in the Declaration (which generally only includes the interior airspace between the perimeter walls and excludes all interior structural components and other common elements). This method used herein is generally found in sales materials and is provided to allow a prospective buyer to compare the Units with units in other condominium projects that utilize the same method. Measurements of rooms set forth on this floor plan are generally taken at the farthest points of each given room (as described above and as if the room were a perfect rectangle), without regard for any cutouts or variations. Accordingly, the area of the actual room will typically be smaller than the product obtained by multiplying the stated length and width. All square footages and dimensions are estimates which are based on preliminary plans and will vary with actual construction. This floor plan for the residence type indicated and is provided for informational purposes only. The actual floor plan of the residence may differ. All floor plans, specifications and other development plans are proposed and conceptual only, and are subject to change and will not necessarily accurately reflect the final plans and specifications for the development.

ON THE BAY

**BISCAYNE BAY** 

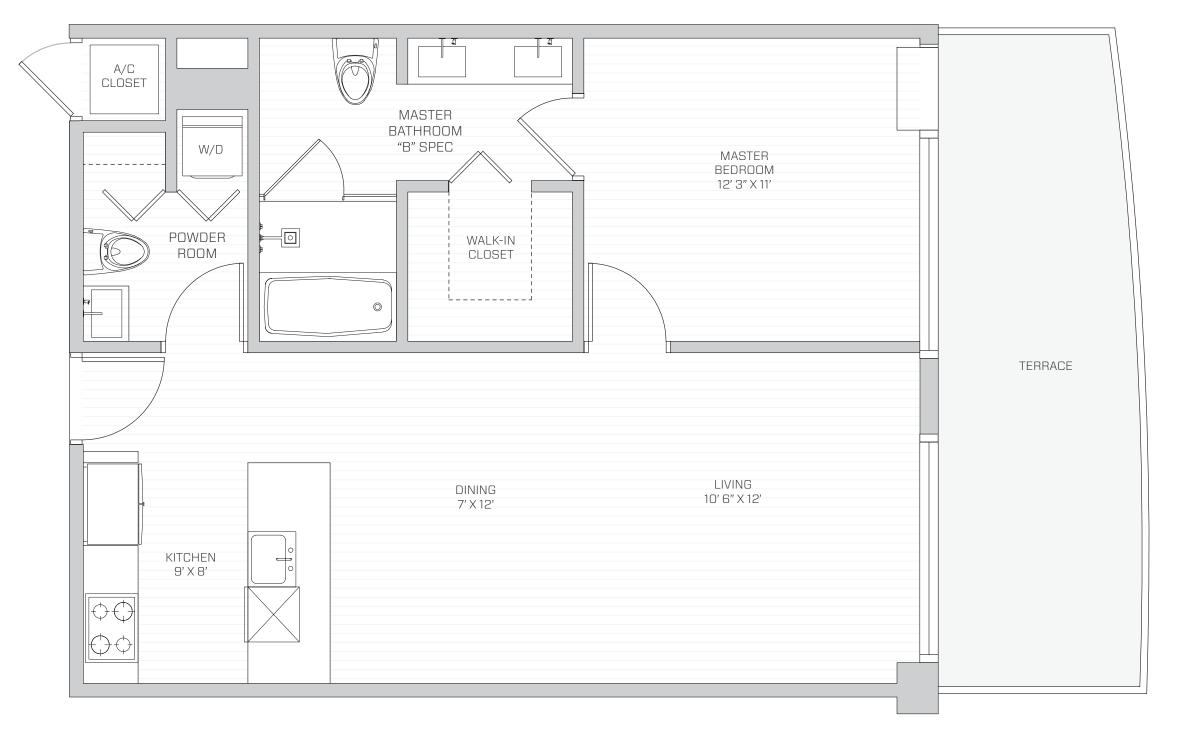
UNIT N - 06

2B & 2.5



M - 04

1B & 1.5





**AC** 757 SQ. FT. 70 SQ. MT.

#### BALCONY

232/177 SQ. FT. 22/17 SQ. MT.

#### **TOTAL AREA**

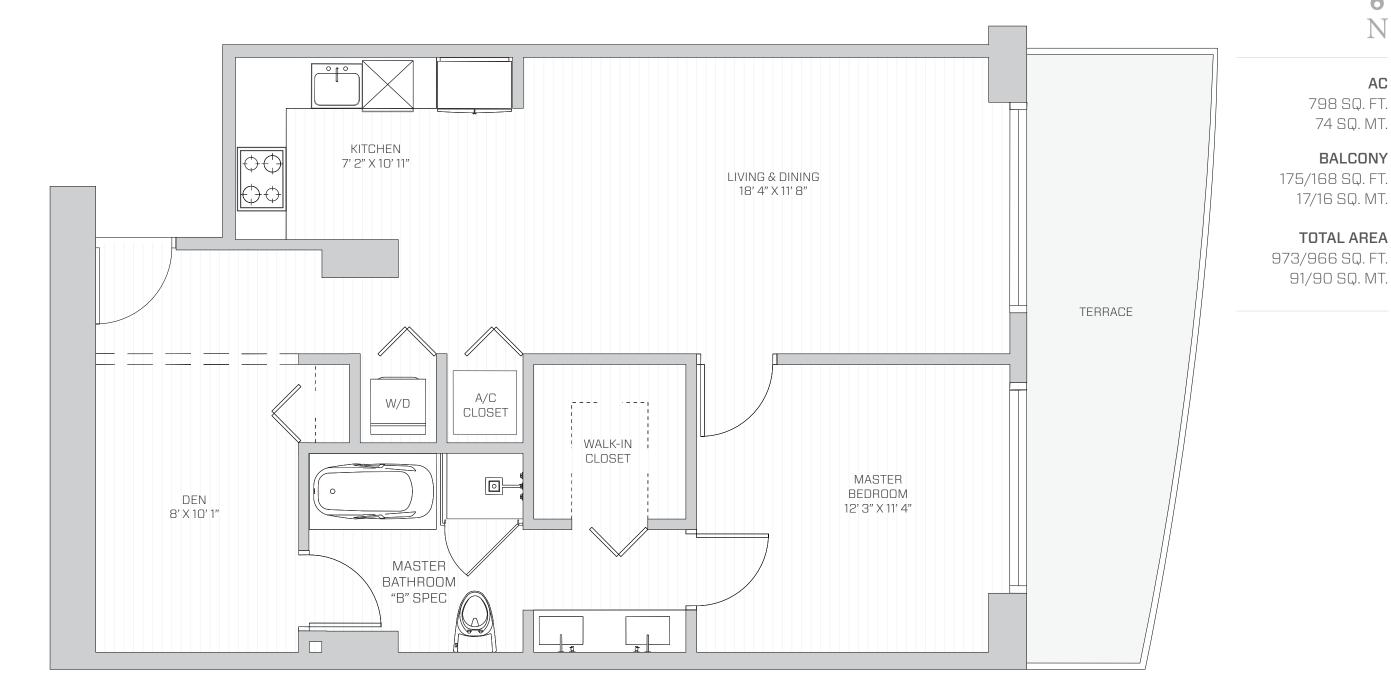
989/934 SQ. FT. 92/87 SQ. MT.

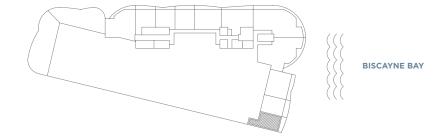




**S-02** 

1B & 1.5







N •

R - 00

3B & 3

AC

1,681 SQ. FT. 156 SQ. MT.

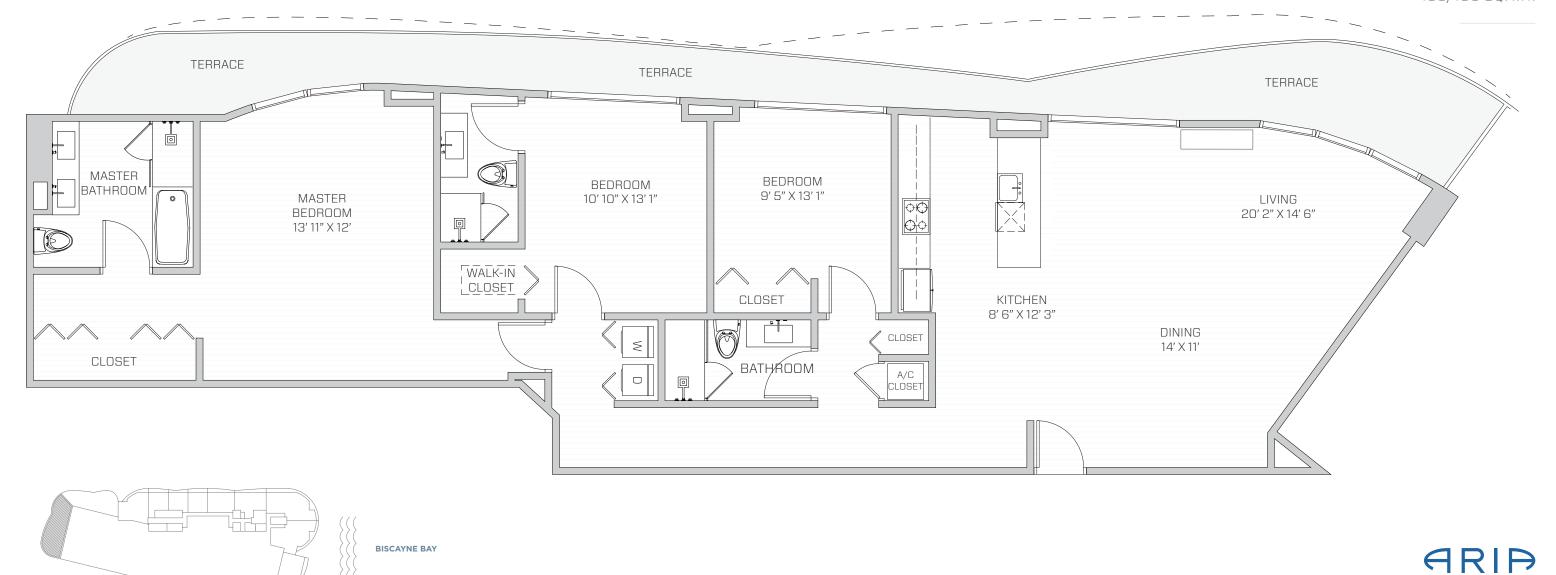
#### BALCONY

398/338 SQ. FT. 37/32 SQ. MT.

#### **TOTAL AREA**

2,079/2,019 SQ. FT. 193/188 SQ. MT.

ON THE BAY



<u>UNIT</u> **H - 17** 

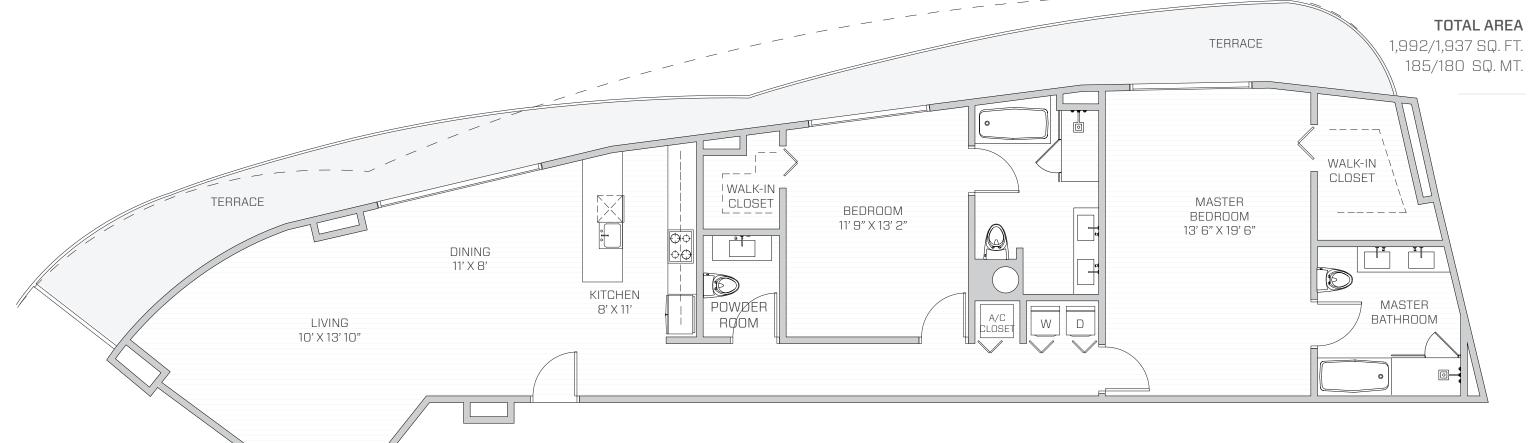
8 N

2B & 2.5

**AC** 1,565 SQ. FT. 145 SQ. MT.

#### BALCONY

427/372 SQ. FT. 40/35 SQ. MT.





All dimensions are approximate and all floor plans and development plans are subject to change. Stated square footages and dimensions are measured to the exterior walls and the centerline of interior demising walls between units and in fact vary from the dimensions that would be determined by using the description and definition of the "Unit" set forth in the Declaration (which generally only includes the interior airspace between the perimeter walls and excludes all interior structural components and other common elements). This method used herein is generally found in sales materials and is provided to allow a prospective buyer to compare the Units with units in other condominium projects that utilize the same method. Measurements of rooms set forth on this floor plan are generally taken at the farthest points of each given room (as described above and as if the room were a perfect rectangle), without regard for any cutouts or variations. Accordingly, the area of the actual room will typically be smaller than the product obtained by multiplying the stated length and width. All square footages and dimensions are estimates which are based on preliminary plans and will vary with actual construction. This floor plan for the residence type indicated and is provided for informational purposes only. The actual floor plan of the residence may differ. All floor plans, specifications and other development plans are proposed and conceptual only, and are subject to change and will not necessarily accurately reflect the final plans and specifications for the development.

**BISCAYNE BAY** 

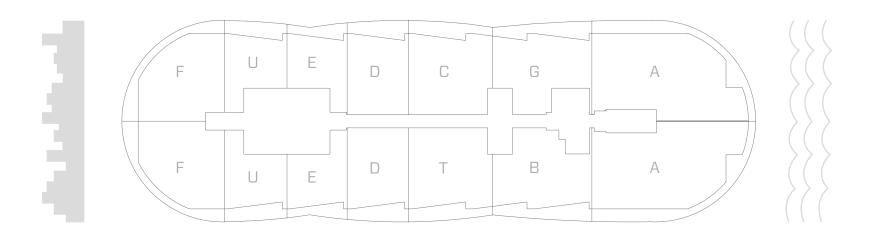


**FLOORPLANS** 

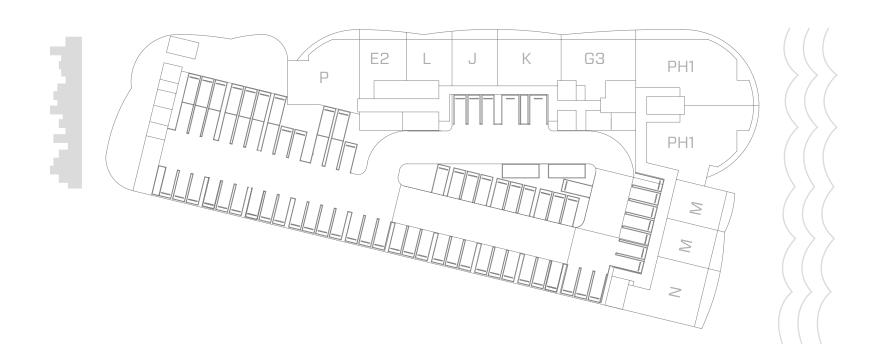
Tower Floorplans



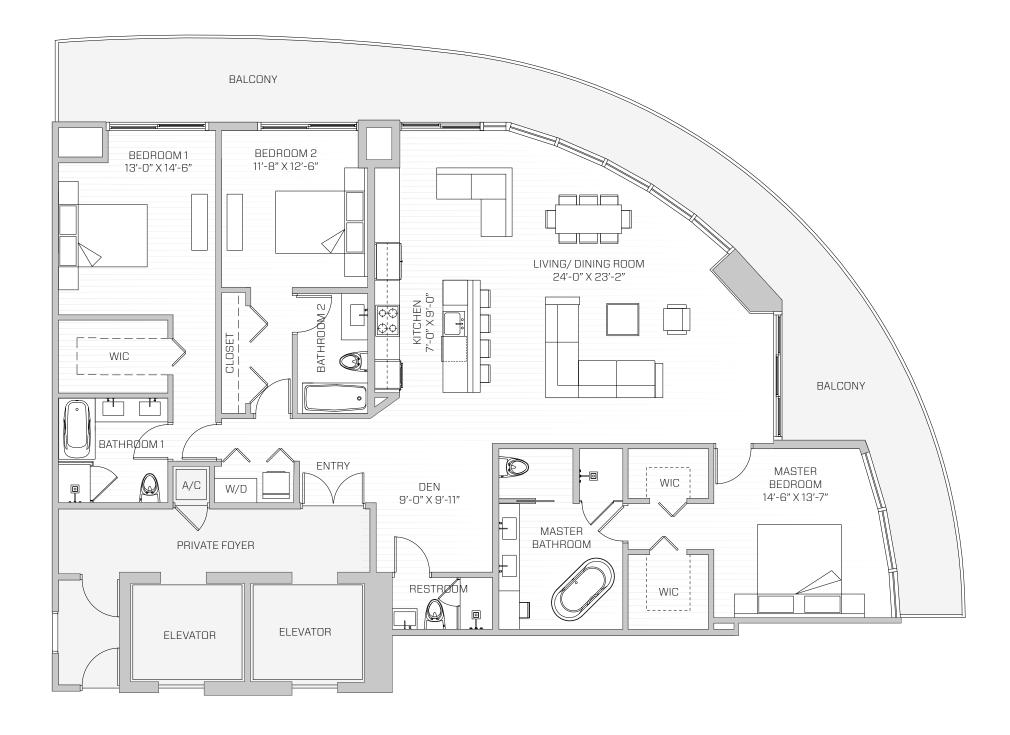






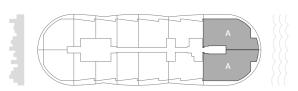






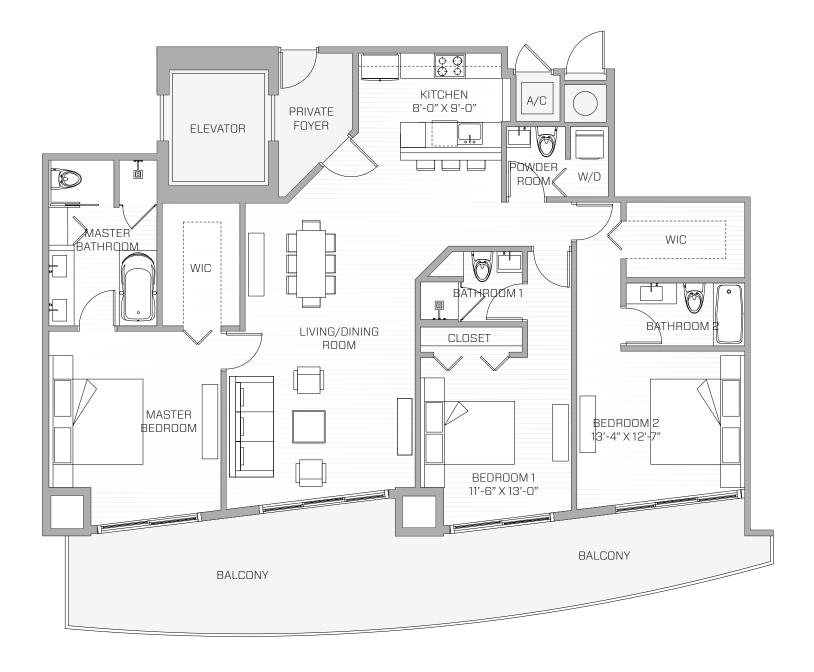
UNIT A 3 Bed / 4 Bath + Den





**AC** 2,365 SQ. FT. 220 SQ. MT. **BALCONY** 670 SQ. FT. 62 SQ. MT. **TOTAL AREA**3,035 SQ. FT.
282 SQ. MT.





UNIT B 3 Bed / 3.5 Bath

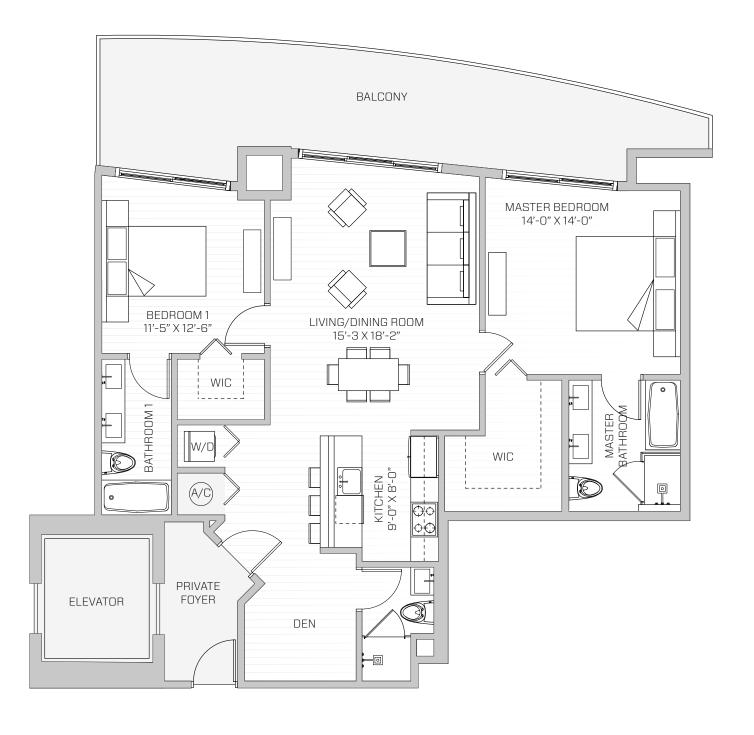




**AC** 1,819 SQ. FT. 169 SQ. MT. **BALCONY** 321 SQ. FT. 30 SQ. MT.

**TOTAL AREA**2,140 SQ. FT.
199 SQ. MT.





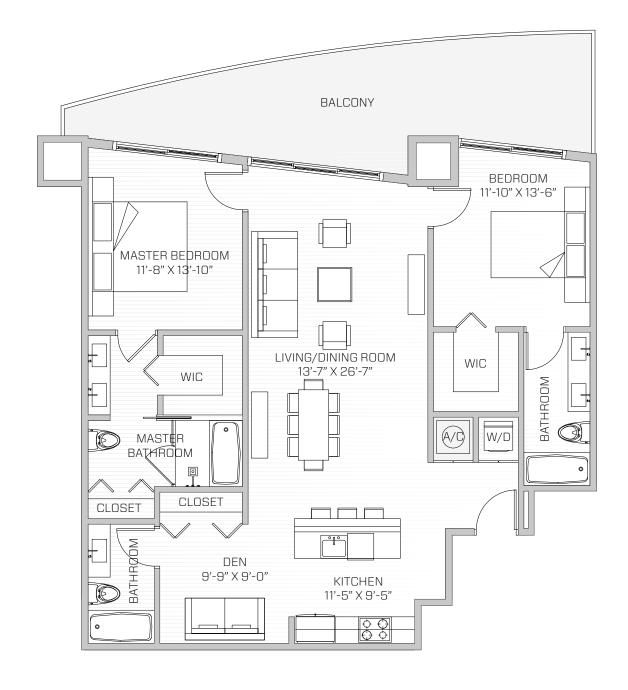
UNIT G 2 Bed / 3 Bath + Den





**AC** 1,371 SQ. FT. 127 SQ. MT. **BALCONY** 325 SQ. FT. 30 SQ. MT. **TOTAL AREA** 1,696 SQ. FT. 157 SQ. MT.





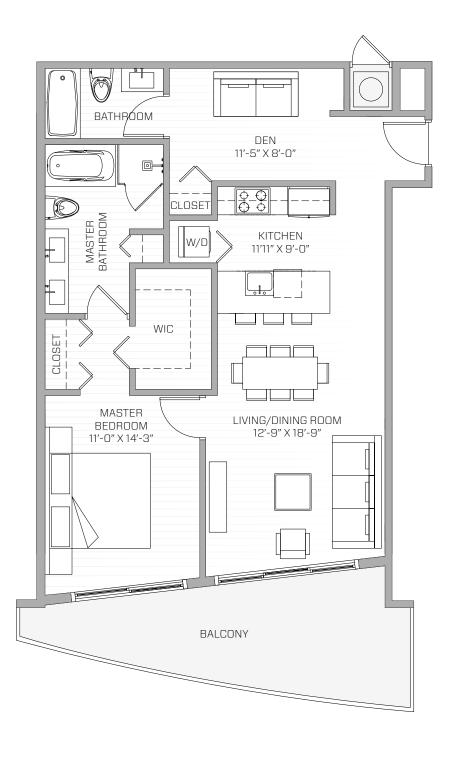
UNIT C
2 Bed / 3 Bath + Den





**AC** 1,394 SQ. FT. 129 SQ. MT. **BALCONY** 340 SQ. FT. 32 SQ. MT. **TOTAL AREA** 1,734 SQ. FT. 161 SQ. MT.





UNIT T 1 Bed / 2 Bath + Den

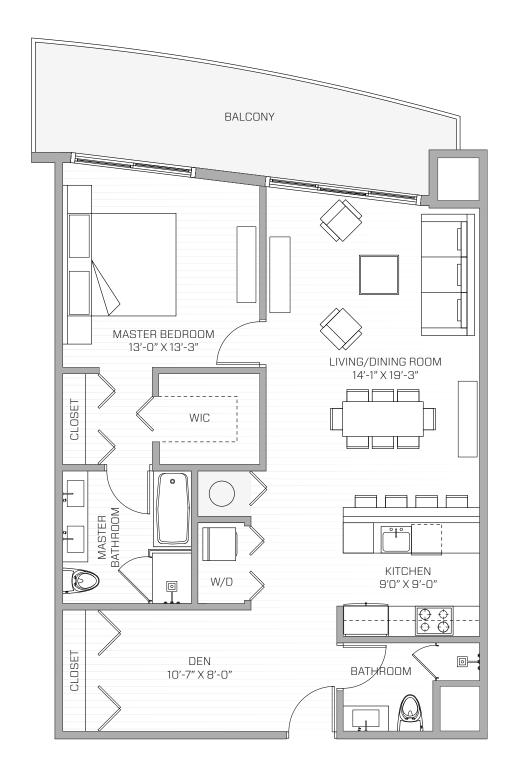




**AC** 1,000 SQ. FT. 93 SQ. MT. **BALCONY** 340 SQ. FT. 32 SQ. MT.

**TOTAL AREA** 1,340 SQ. FT. 124 SQ. MT.





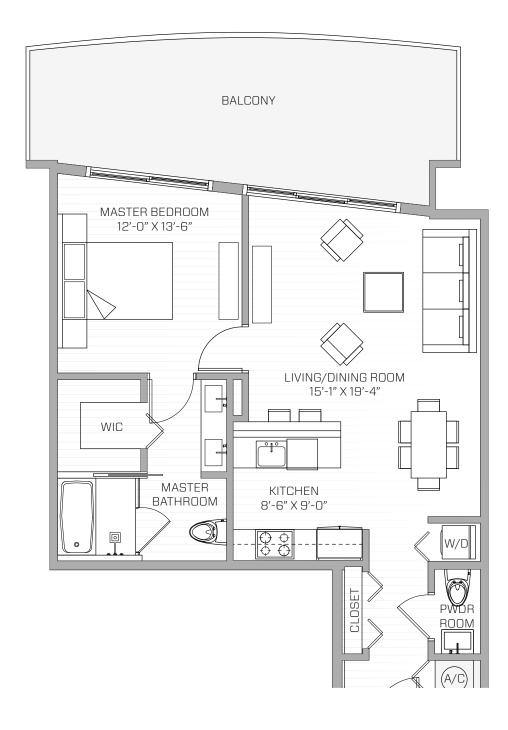
UNIT D
1 Bed / 2 Bath + Den





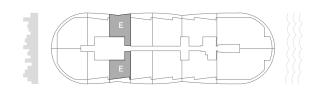
**AC** 1,038 SQ. FT. 96 SQ. MT. **BALCONY** 200 SQ. FT. 19 SQ. MT. **TOTAL AREA**1,238 SQ. FT.
115 SQ. MT.





UNIT E 1 Bed / 1.5 Bath

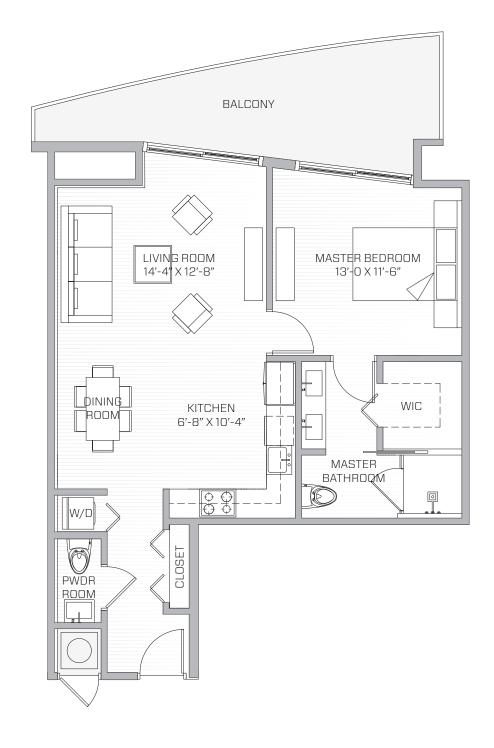
8 N



**AC** 813 SQ. FT. 75 SQ. MT. **BALCONY** 280 SQ. FT. 26 SQ. MT.

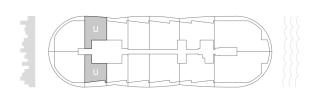
**TOTAL AREA**1,093 SQ. FT.
101 SQ. MT.





UNIT U 1 Bed / 1.5 Bath

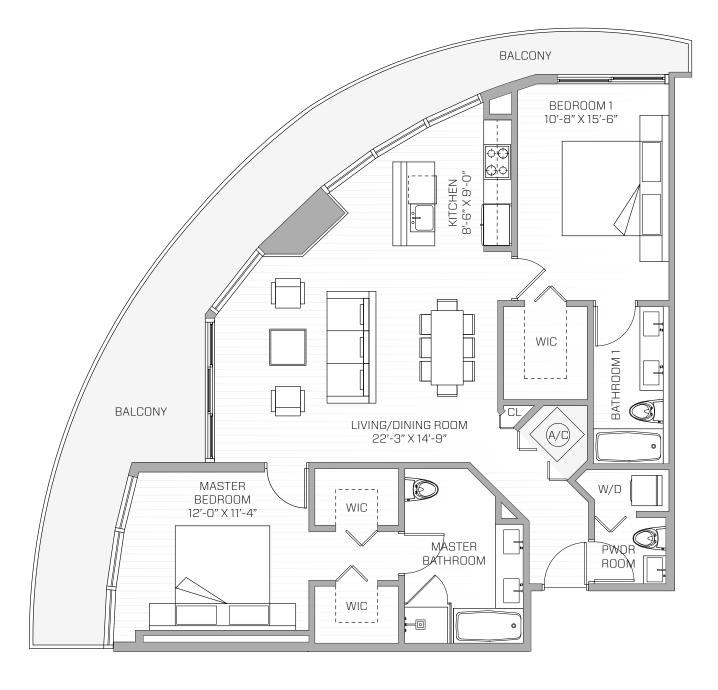




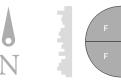
**AC** 880 SQ. FT. 82 SQ. MT.

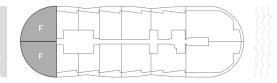
**BALCONY** 280 SQ. FT. 26 SQ. MT. **TOTAL AREA**1,160 SQ. FT.
107 SQ. MT.





UNIT F 2 Bed / 2.5 Bath





**AC** 1,306 SQ. FT. 121 SQ. MT. **BALCONY** 442 SQ. FT. 41 SQ. MT.

**TOTAL AREA** 1,748 SQ. FT. 162 SQ. MT.

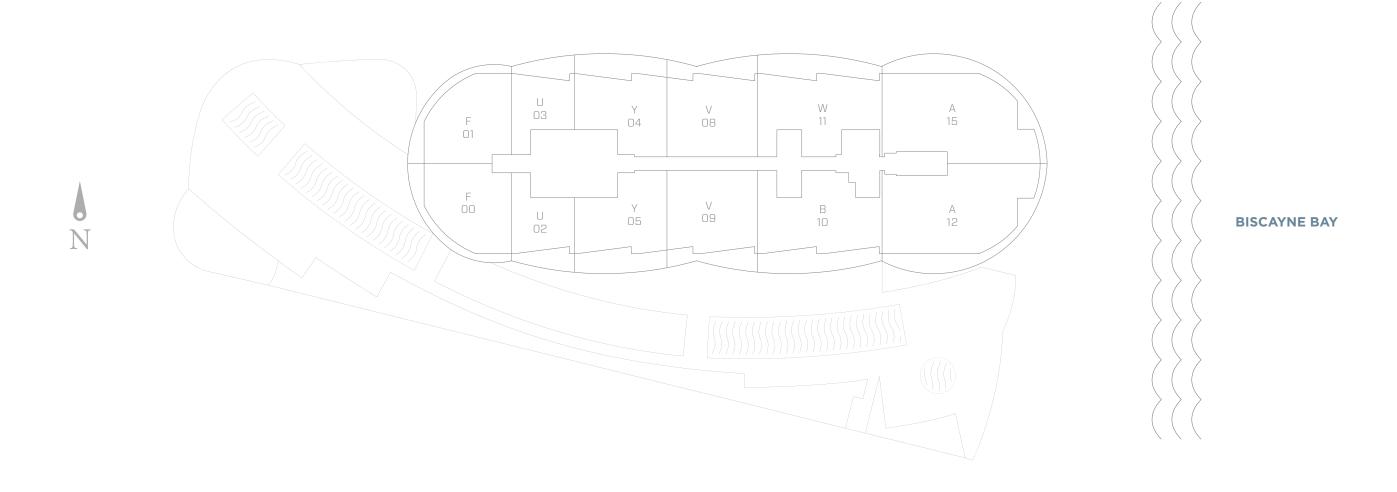


PENTHOUSES

FLOORPLANS

## KEY PLAN

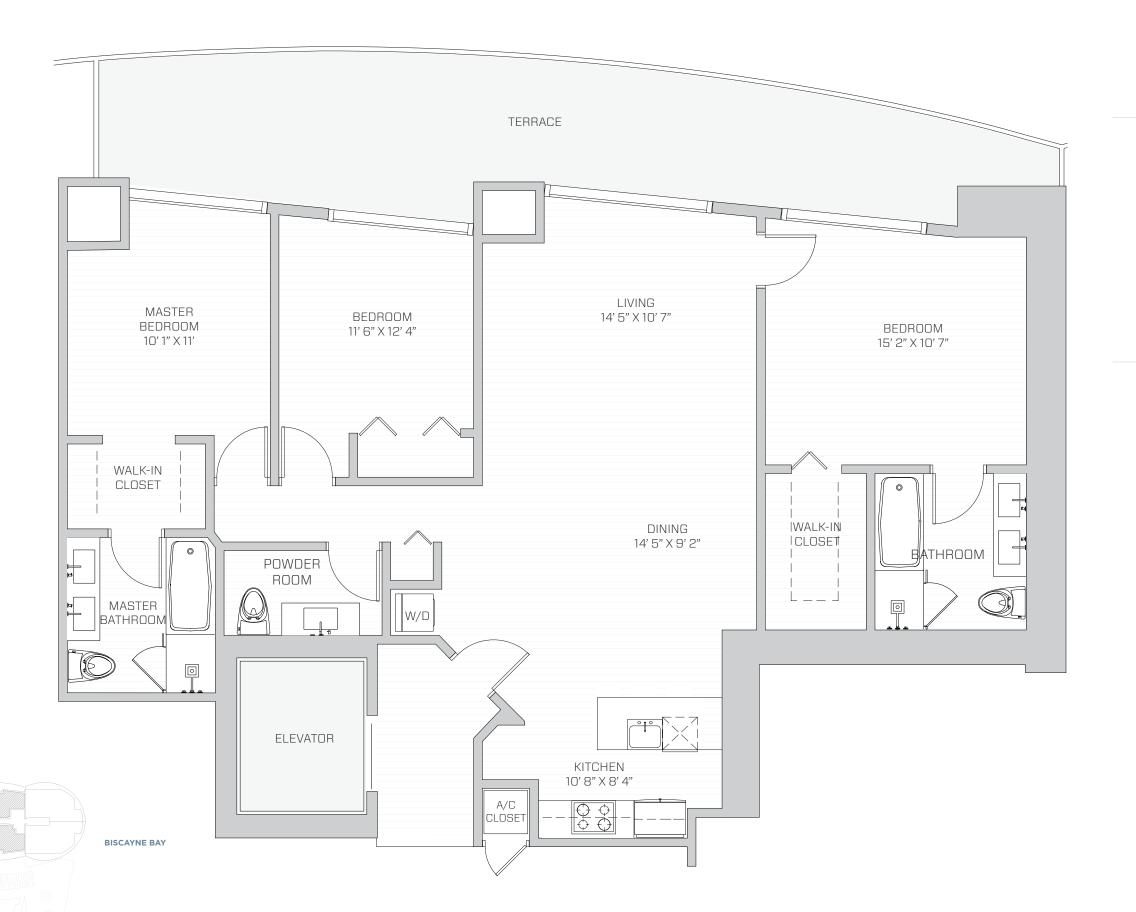
LEVEL 48 - 51



NORTH BAYSHORE DRIVE

W - 11

3B & 3





**AC** 1,763 SQ. FT. 164 SQ. MT.

BALCONY

277 SQ. FT. 26 SQ. MT.

**TOTAL AREA** 

2,040 SQ. FT. 190 SQ. MT.



V - 08 & 09

2B & 2.5



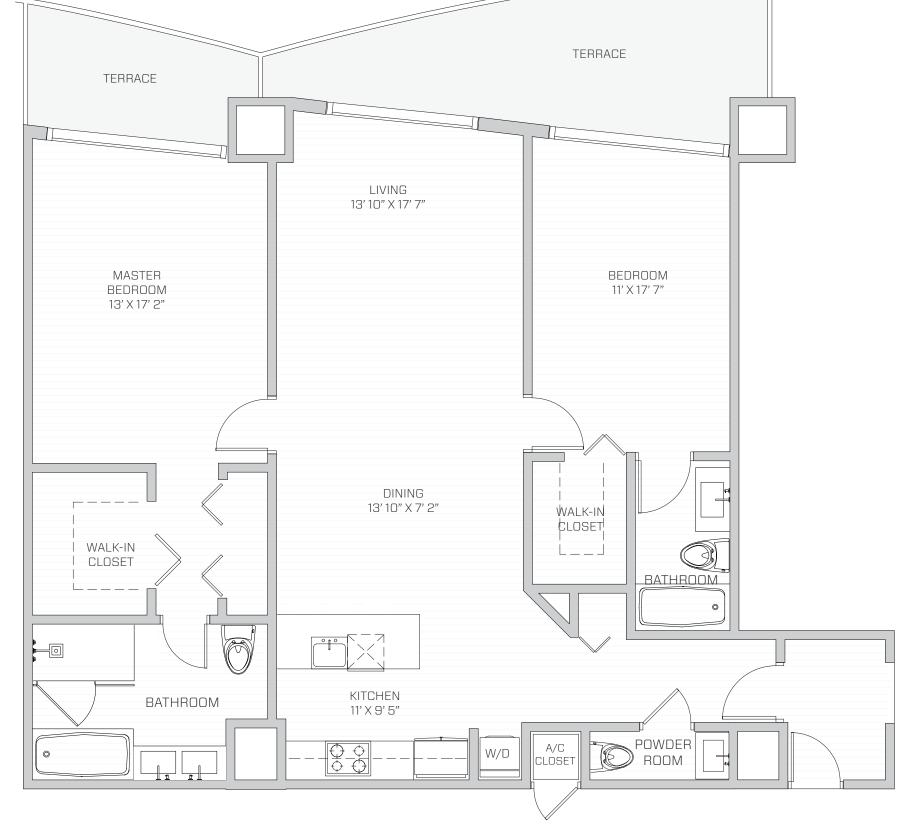
**AC** 1,539 SQ. FT. 143 SQ. MT.

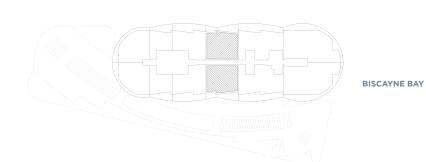
#### BALCONY

310 SQ. FT. 29 SQ. MT.

#### **TOTAL AREA**

1,849 SQ. FT. 172 SQ. MT.



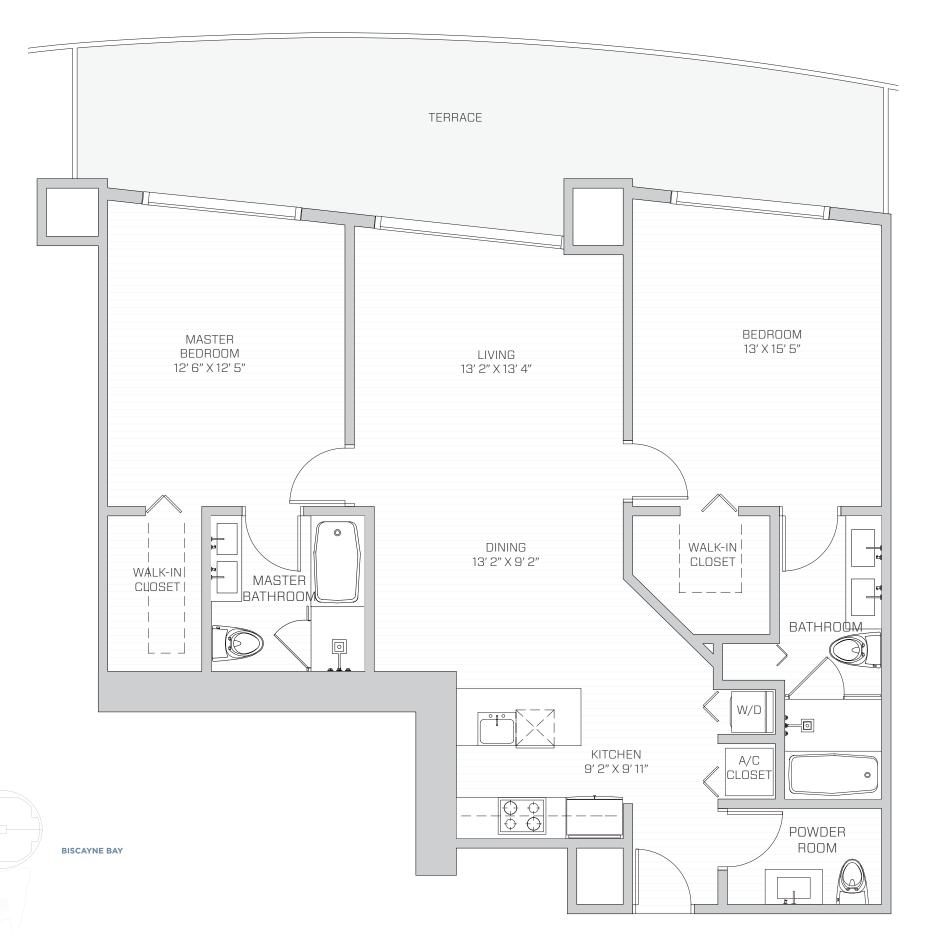


ON THE BAY

All dimensions are approximate and all floor plans and development plans are subject to change. Stated square footages and dimensions are measured to the exterior walls and the centerline of interior demising walls between units and in fact vary from the dimensions that would be determined by using the description and development plans are subject to change. Stated square footages and dimensions are measured to the exterior walls and the centerline of interior demising walls between units and in fact vary from the dimensions that would be determined by using the description and development plans are subject to change. Stated square footages and dimensions are measured to the exterior walls and the centerline of interior demising walls between units and in fact vary from the dimensions that would be determined by using the description and development plans are subject to change. Stated square footages and dimensions are encountered to the exterior walls and the centerline of interior demising walls between units and in fact vary from the dimensions that would be determined by using the description and the centerline of interior demising walls between units and in fact vary from the dimensions that would be determined by using the description and the centerline of interior demising walls and the centerline of interior demising walls between units and in fact vary from the dimensions that would be determined by using the description and the centerline of interior demising walls between units and in fact vary from the description and the centerline of interior demising walls between units and in fact vary from the description and the centerline of interior demising walls and the centerline of the extended on the centerline of the extended on a long and the centerline of the extended on the centerline of the centerline of the extended on the centerline of the extended on the cente

Y - 04 & 05

2B & 2.5





1,322 SQ. FT. 123 SQ. MT.

BALCONY

316 SQ. FT. 29 SQ. MT.

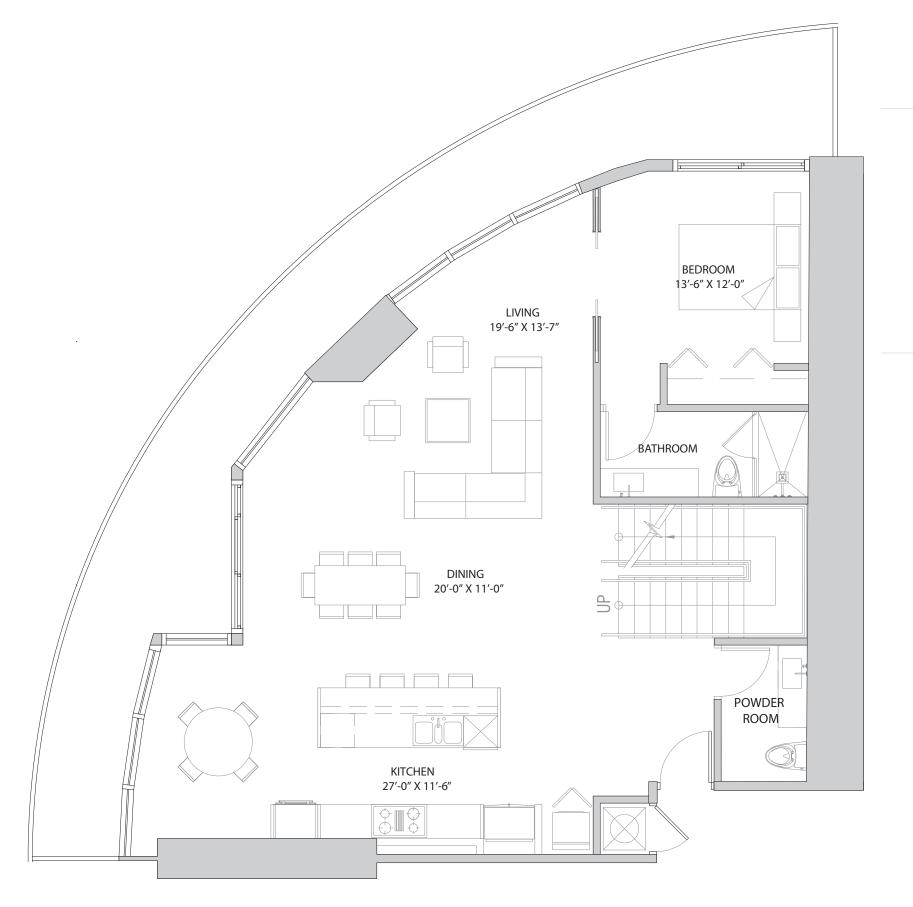
**TOTAL AREA** 

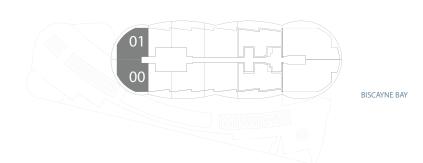
1,638 SQ. FT. 152 SQ. MT.



PH - 00/01 LVL - 1

3B & 3.5+D







AC

1,316 SQ. FT. 226 SQ. MT.

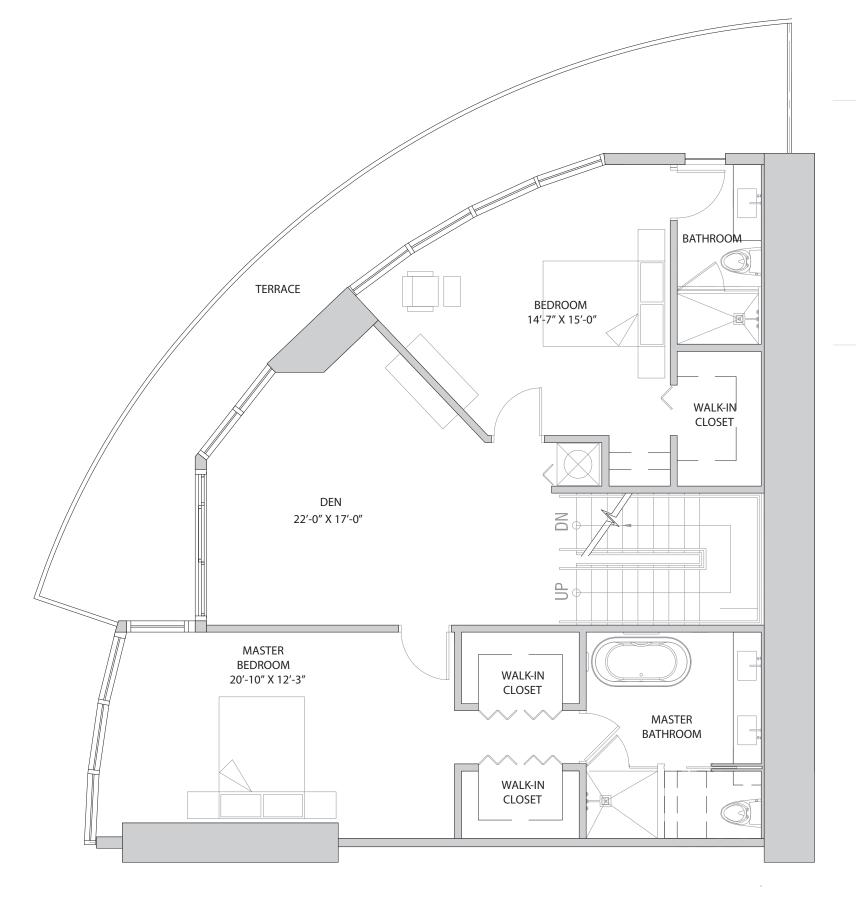
> BALCONY 412 SQ. FT. 38 SQ. MT.

TOTAL AREA 1,728 SQ. FT.

161 SQ. MT.

PH - 00/01 LVL - 2

3B & 3.5+D

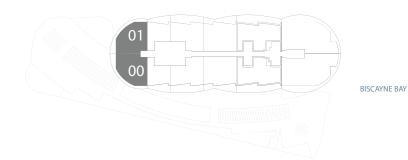




AC 1,358 SQ. FT. 126SQ. MT.

BALCONY 338 SQ. FT. 31 SQ. MT.

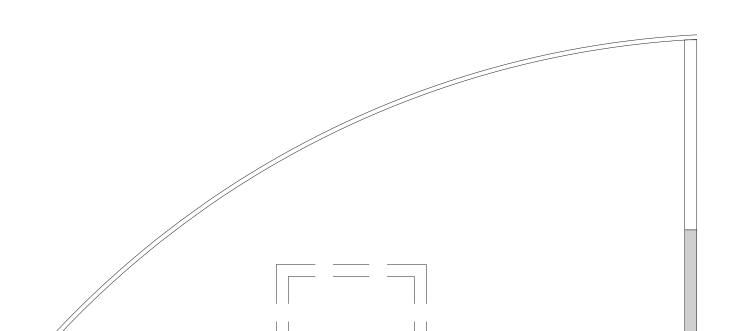
TOTAL AREA 1,696 SQ. FT. 158 SQ. MT.





PH - 00/01 LVL - 3

3B & 3.5+D



STAIR LOBBY

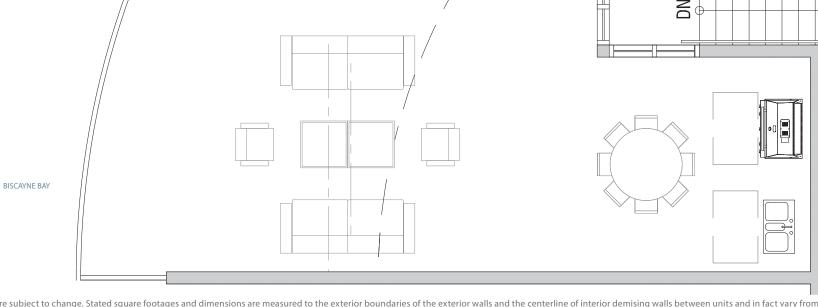


TERRACE 1,498 SQ. FT. 139 SQ. MT.

TOTAL AREAS-LVLS.1,2,3

A/C 2,674 SQ. FT. 248 SQ. MT.

BALCONY AND TERRACE 2,248 SQ. FT. 209 SQ. MT.

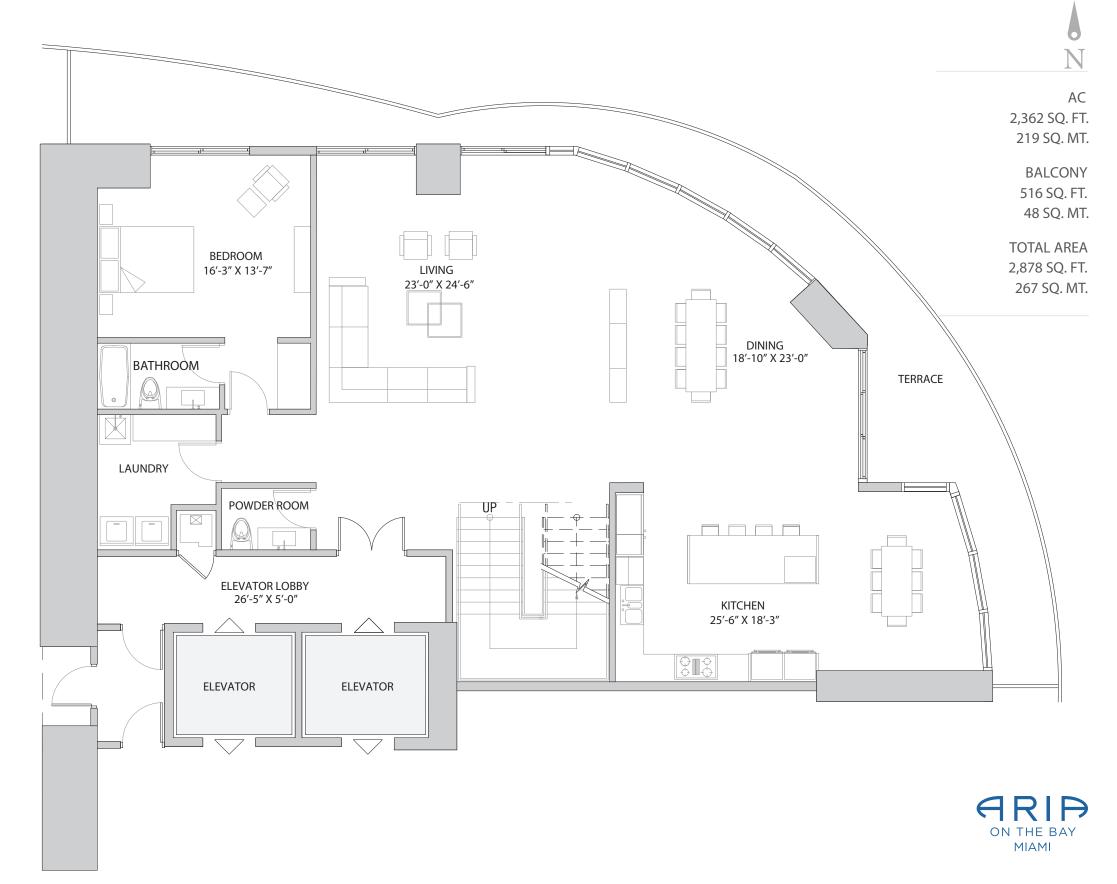


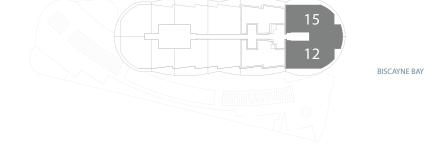
TERRACE



PH - 12/15 LVL - 1

5B & 6.5+D

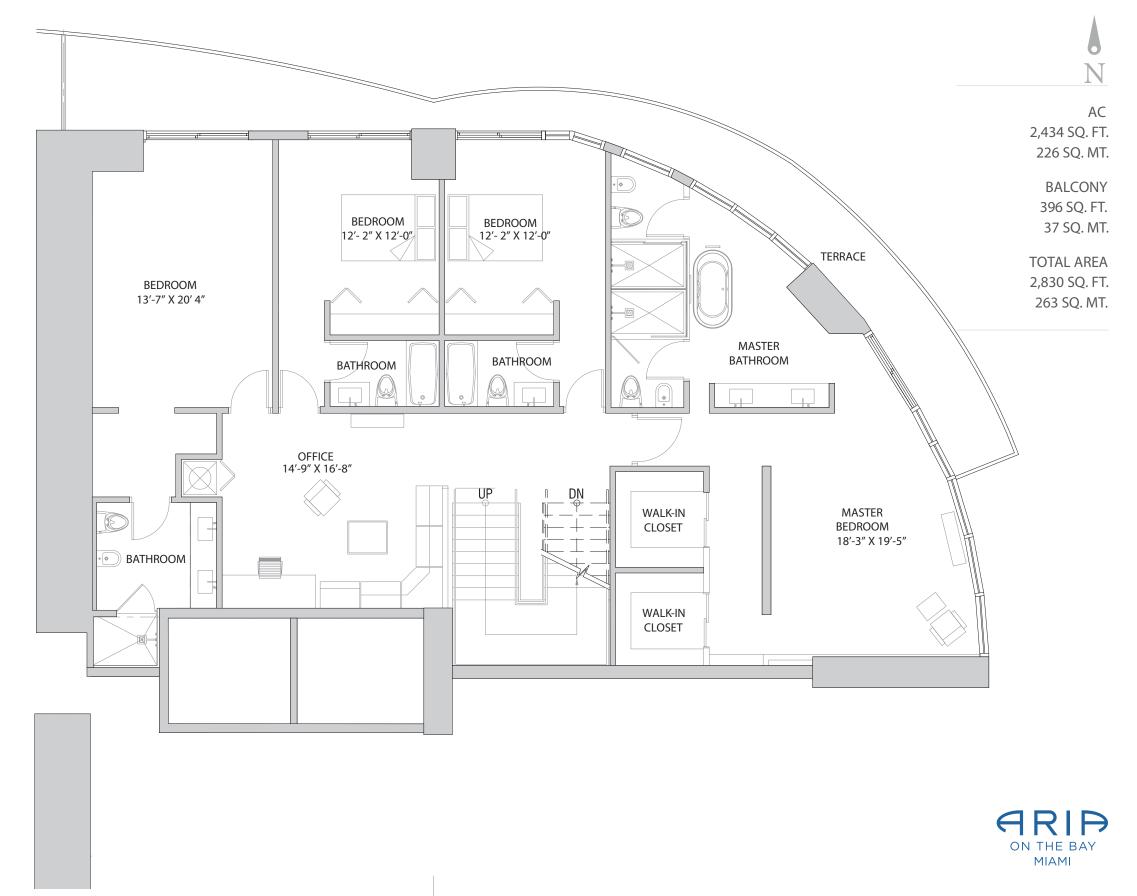


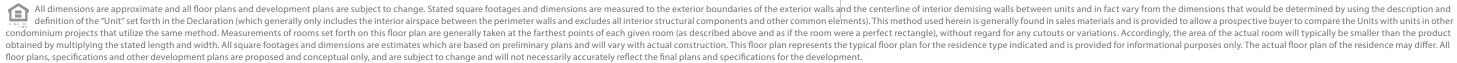


PH - 12/15 LVL - 2

BISCAYNE BAY

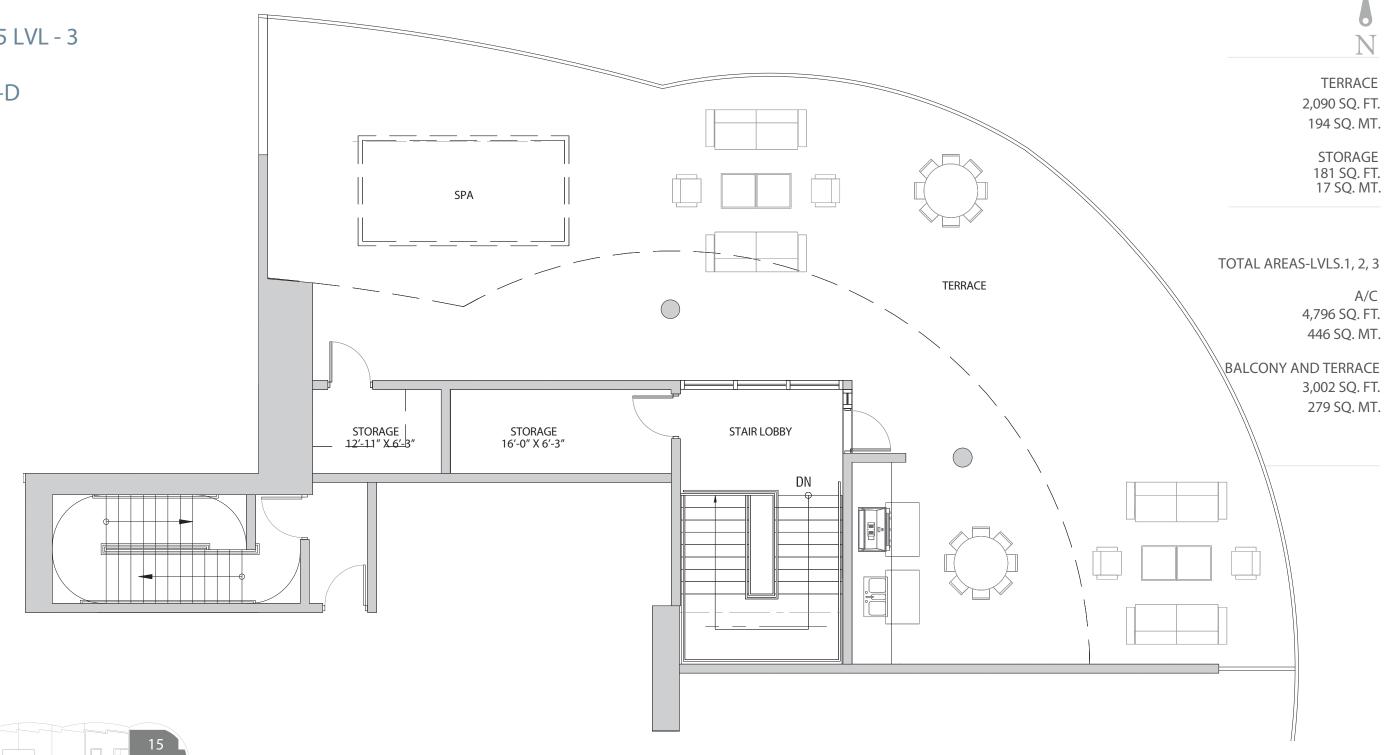
5B & 6.5+D





PH -12/15 LVL - 3

5B & 6.5+D





All dimensions are approximate and all floor plans and development plans are subject to change. Stated square footages and dimensions are measured to the exterior walls and the centerline of interior demising walls between units and in fact vary from the dimensions that would be determined by using the description and definition of the "Unit" set forth in the Declaration (which generally only includes the interior airspace between the perimeter walls and excludes all interior structural components and other common elements). This method used herein is generally found in sales materials and is provided to allow a prospective buyer to compare the Units with units in other condominium projects that utilize the same method. Measurements of rooms set forth on this floor plan are generally taken at the farthest points of each given room (as described above and as if the room were a perfect rectangle), without regard for any cutouts or variations. Accordingly, the area of the actual room will typically be smaller than the product obtained by multiplying the stated length and width. All square footages and dimensions are estimates which are based on preliminary plans and will vary with actual construction. This floor plan for the residence type indicated and is provided for informational purposes only. The actual floor plan of the residence may differ. All floor plans, specifications and other development plans are proposed and conceptual only, and are subject to change and will not necessarily accurately reflect the final plans and specifications for the development.

BISCAYNE BAY